# IOWA STATE UNIVERSITY

## Assessing the Impact of Cover Crops on Soybean Plant Nodules, Weed Canopy, and Greenness



Lori Kriz, (3<sup>rd</sup> Grade Teacher ICCSD); Natasha Hoover (Research Scientist, Co-Investigator); Michelle Soupir (Professor, Primary Investigator)

Rye cover crops weeds while potentially nitrogen fixation





Cover Crop (Rye) Planted November 3, 2022



Soybeans Planted May 22, 2023



Weeds Counted and Identified June 20 and 21, 2023





No CC Plot Sampling Soybean Growth Stage (V2)






CC Plot Sampling Soybean Growth Stage (V5)





Soybean Greenness Measured (V5)

Weed Canopy and Soybean Growth



**Total Canopy** 



Soybean plants dug up, nodules counted and dissected

#### Soybean Root Nodules Soybean Plant Greenness



Leaf greenness measured in FieldScout GreenIndex<sup>+</sup>App

#### Weed Canopy and Soybean Growth

Original images

Total Canopy Soybean Canopy

Photos processed in

Canopeo app



Soybean Canopy



50.4%

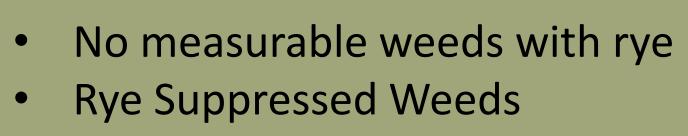
23.5%



Canopeo processed images

6.4%

4.9%



No Cover Crop Plots

Total Canopy –Soybean Canopy=Weed Canopy

50.4% - 6.4% = 44.0%

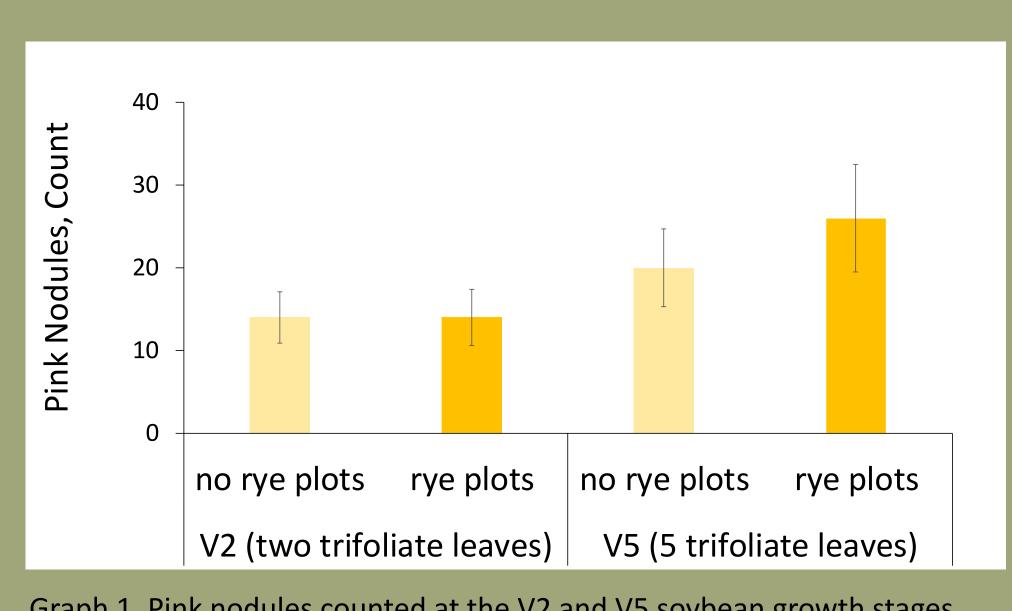
Cover Crop Plots

Total Canopy –Soybean Canopy=Rye Canopy

23.5% - 4.9% = 18.6%

#### Rye Impacted Soybeans

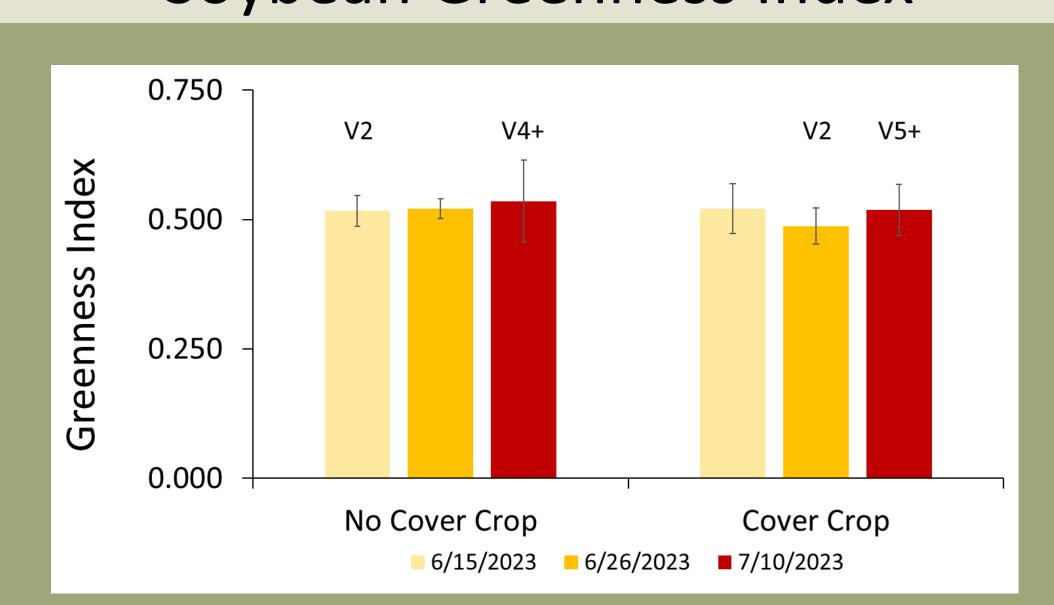
Soybean Root Nodules



Graph 1. Pink nodules counted at the V2 and V5 soybean growth stages.

- Increase in nodules from V2 to V5 stages in both no CC and CC plots Majority of nodules were pink for all plots
- No CC-84% at V2 and V5
- CC- 91% (V2) and 81% (V5)

### Soybean Greenness Index



Graph 2. FieldScout GreenIndex<sup>+</sup> data collected at the V2 and approximate V5 soybean growth stages in the no cover crop and cover crop plots.

- Similar greenness values measured in no CC and CC plots Greenness may be slightly lower at V2 with CC
- No notable differences in greenness at V2 and V5