Untreated ragweed populations

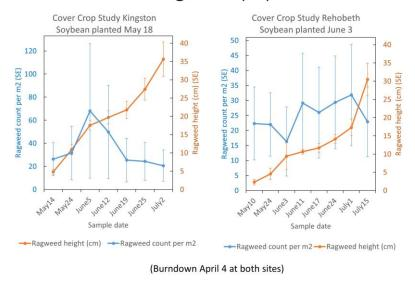


Figure 1. Common ragweed prevalence and height in untreated control plots.

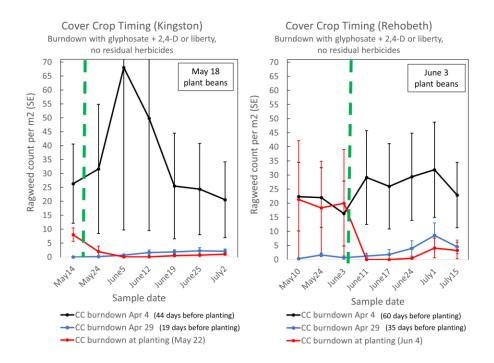


Figure 2. Common ragweed prevalence when herbicide applied once (at cover crop burndown time)

Ragweed in soybean for 2 vs 1 herbicide applications

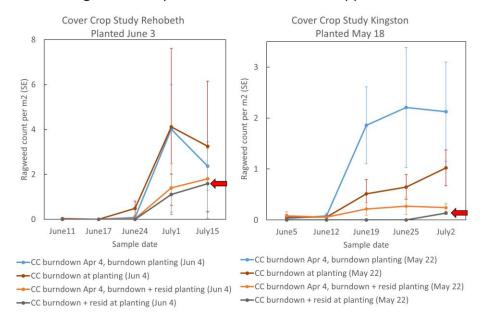


Figure 3. Common ragweed in soybean for various herbicide application regimes.

Residual at cover crop burndown vs Residual at soybean planting

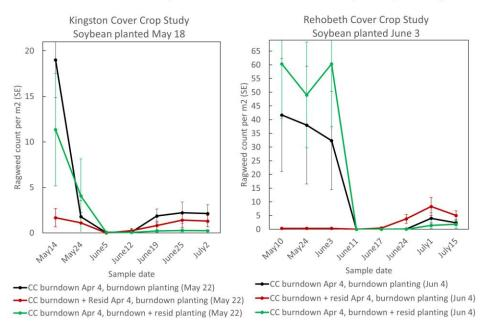


Figure 4. Common ragweed in soybean for various herbicide application timings.

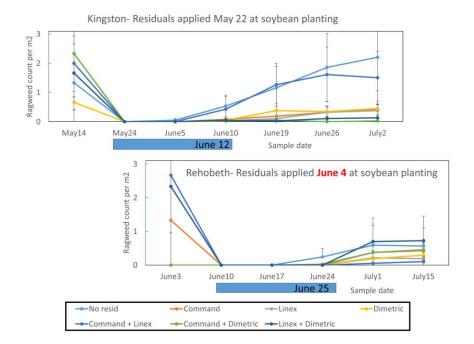


Figure 5. Common ragweed prevalence following residual herbicides.